

The Florence

THEDEANE.COM

BEDROOM(S):

1 + DEN

BATHROOM(S):

INTERIOR:

1

662 – 676 SQ. FT.

EXTERIOR:

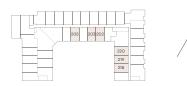
64 SQ. FT.

CEILING HEIGHTS:

9' 9" (ALL SUITES)



NORTH



FLOOR 3



FLOOR 4









The Anderson

THEDEANE.COM

BEDROOM(S):

1 + DEN

BATHROOM(S):

INTERIOR:

1

662 – 701 SQ. FT.

EXTERIOR:

64 SQ. FT.

CEILING HEIGHTS:

9' 9" (ALL SUITES)

FLOOR 2

NORTH

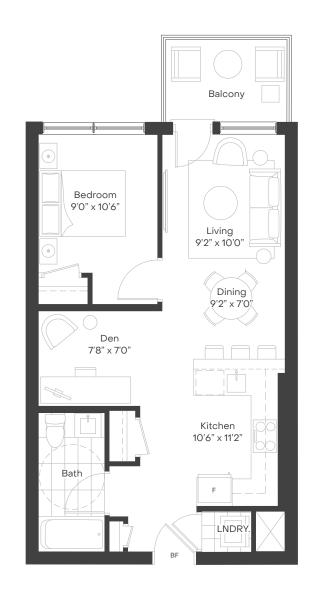


FLOOR 3



FLOOR 4









The Westwood

THEDEANE.COM

BEDROOM(S):

1 + DEN

BATHROOM(S):

1

INTERIOR: 655 SQ. FT.

EXTERIOR:

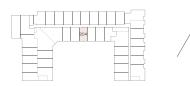
64 SQ. FT.

CEILING HEIGHTS:

9' 9" (ALL SUITES)



NORTH

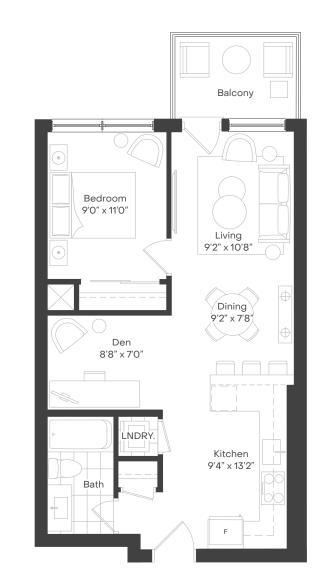


FLOOR 3



FLOOR 4









The Kerr

BEDROOM(S):

1 + DEN

BATHROOM(S):

1

INTERIOR:

651 – 656 SQ. FT.

EXTERIOR:

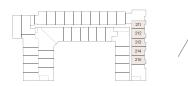
38 – 47 SQ. FT.

CEILING HEIGHTS:

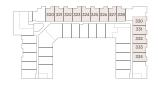
9' 9" (ALL SUITES)

FLOOR 2

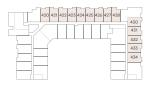
NORTH

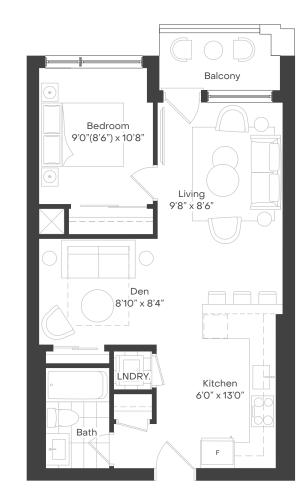


FLOOR 3



FLOOR 4





THEDEANE.COM

Floor plans, materials and specifications are subject to change without notice. All dimensions and square footage are approximate. Actual usable floor space may vary from stated floor area. Models may be built as a mirror image. Optional floorplan premiums apply. Renderings are artist concept. E. & O. E.





The Burnet

BEDROOM(S):

1 + DEN

1

BATHROOM(S):

INTERIOR: 636 – 650 SQ. FT.

EXTERIOR:

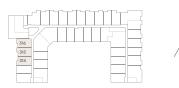
45 – 47 SQ. FT.

CEILING HEIGHTS:

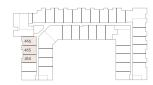
9' 9" (ALL SUITES)

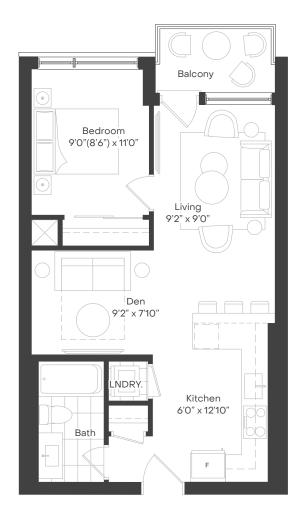
FLOOR 3

NORTH



FLOOR 4











The Ortona

THEDEANE.COM

ONE BEDROOM | THE ORTONA

BATHROOM(S):

BEDROOM(S):

INTERIOR:

1

715 SQ. FT.

EXTERIOR:

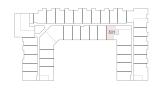
64 SQ. FT.

CEILING HEIGHTS:

9' 9" (ALL SUITES)



FLOOR 3



FLOOR 4











The Tannery

THEDEANE.COM

BEDROOM(S):

2

BATHROOM(S): 2.5


INTERIOR: 1251 – 1451 SQ. FT.

EXTERIOR:

85 SQ. FT.

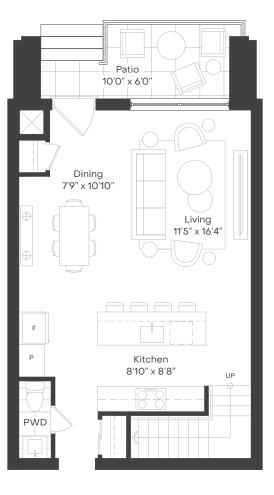
CEILING HEIGHTS:

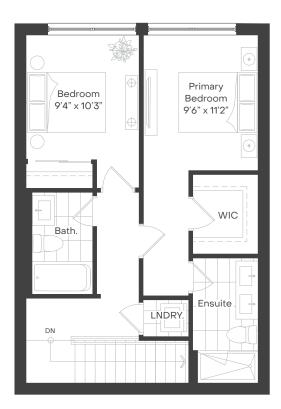
11' 10" (ALL FLOORS)



FLOOR 2

| 115 11 | 6 117 | 118 | 119 | 120 | 121 | 122 123 | |
|--------|-------|-----|-----|-----|-----|---------|---|
| | | | | | | 5 | |
| | | | | | | - | - |
| | | | | | | | |





GROUND

FLOOR 2



FLO



The Westside

THEDEANE.COM

BEDROOM(S):

3

BATHROOM(S): 2.5

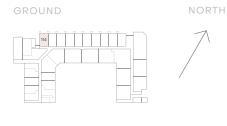
INTERIOR: 1451 SQ. FT.

EXTERIOR:

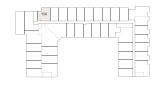
85 SQ. FT.

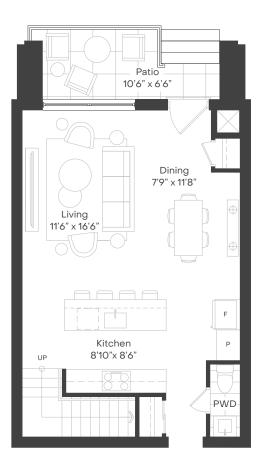
CEILING HEIGHTS:

11' 10" (ALL FLOORS)



FLOOR 2







GROUND

FLOOR 2





The Brant

BEDROOM(S):

2

BATHROOM(S): 2.5

INTERIOR: 1372 SQ. FT.

EXTERIOR:

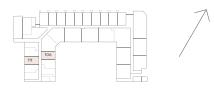
184 SQ. FT. (COURTYARD) 348 SQ. FT. (WEST)

CEILING HEIGHTS:

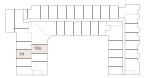
11' 10" (ALL FLOORS)

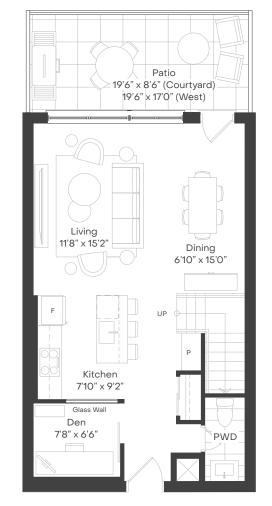
GROUN

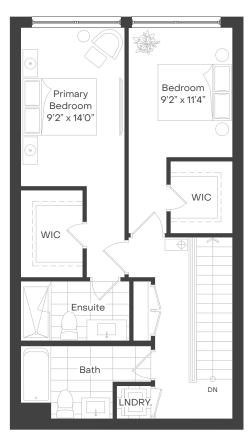
NORTH



FLOOR 2







GROUND

FLOOR 2



TWO BEDROOM | THE BRANT

1 20 0 10 1



The Wilson

THEDEANE.COM

BEDROOM(S):

2

BATHROOM(S): 2.5

INTERIOR: 1315 SQ. FT.

EXTERIOR:

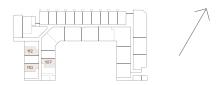
184 SQ. FT. (COURTYARD) 348 SQ. FT. (WEST)

CEILING HEIGHTS:

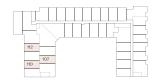
11' 10" (ALL FLOORS)

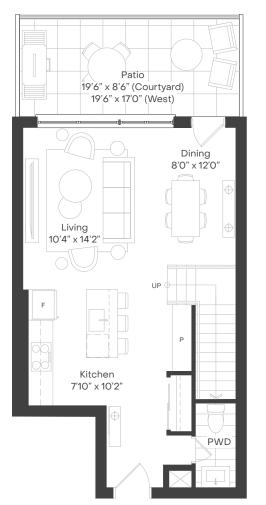
GROUN

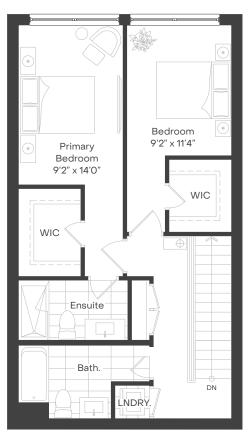
NORTH



FLOOR 2







GROUND

FLOOR 2





The Randall

THEDEANE.COM



2 + DEN

BEDROOM(S):

BATHROOM(S): 2

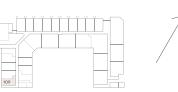
INTERIOR:

1300 SQ. FT.

EXTERIOR: 224 SQ. FT.

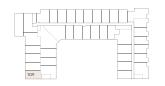
CEILING HEIGHTS: 11' 10" (ALL FLOORS)

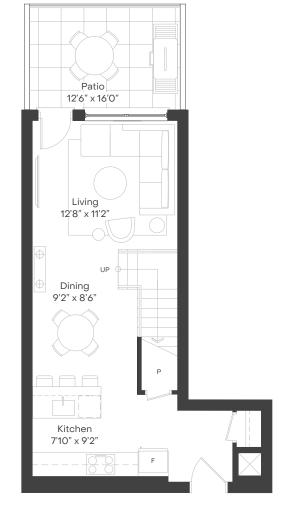
GROUND

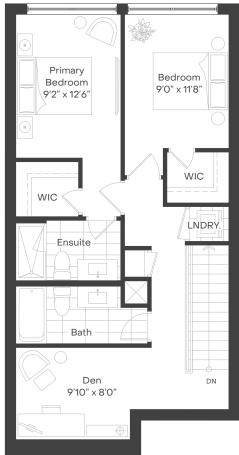


NORTH

FLOOR 2







GROUND

FLOOR 2





The Margaret

THEDEANE.COM



2 + DEN

BATHROOM(S):

INTERIOR: 1495 SQ. FT.

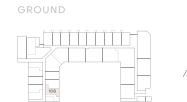
2

EXTERIOR:

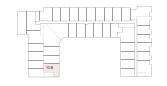
186 SQ. FT.

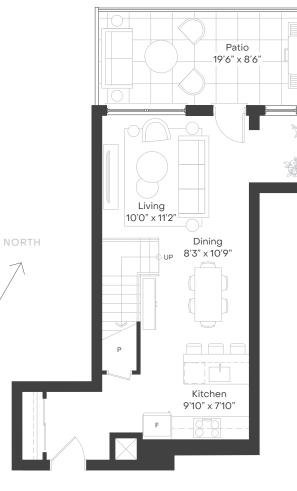
CEILING HEIGHTS:

11' 10" (ALL FLOORS)



FLOOR 2







FLOOR 2





The Wallace

BEDROOM(S):

BATHROOM(S):

INTERIOR: 830 SQ. FT.

EXTERIOR:

CEILING HEIGHTS:

9' 9" (ALL SUITES)

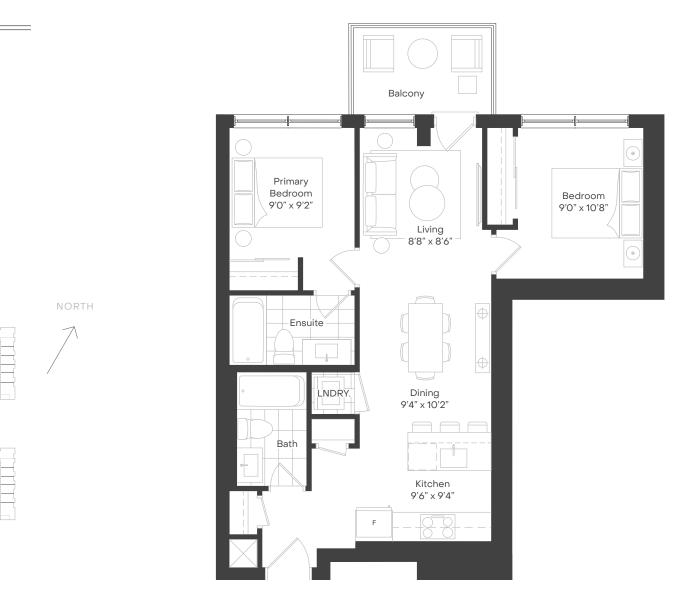
71 SQ. FT.

FLOOR 3

FLOOR 4

2

2



Floor plans, materials and specifications are subject to change without notice. All dimensions and square footage are approximate. Actual usable floor space may vary from stated floor area. Models may be built as a mirror image. Optional floorplan premiums apply. Renderings are artist concept. E. & O. E.



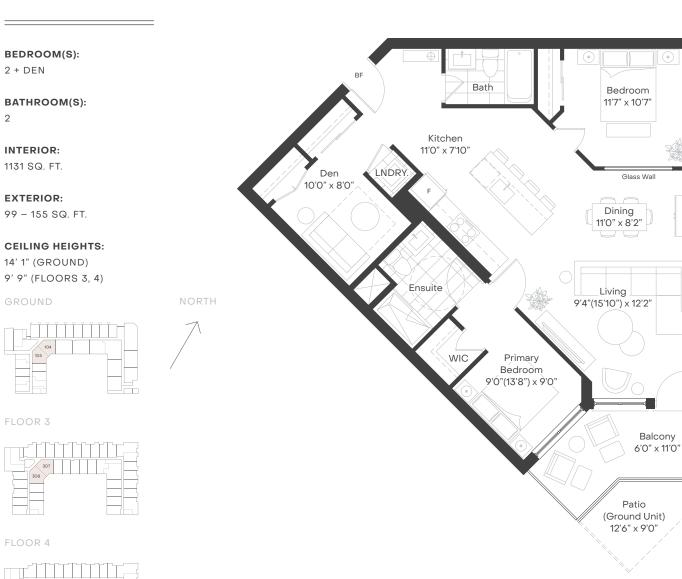


The Maurice

2

THEDEANE.COM









The Allan

THEDEANE.COM





BEDROOM(S):

2

2

INTERIOR:

913 SQ. FT.

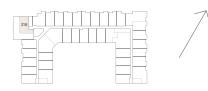
EXTERIOR:

57 SQ. FT.

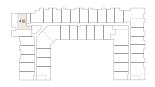
CEILING HEIGHTS: 9' 9" (ALL SUITES)

FLOOR 3

NORTH



FLOOR 4





Floor plans, materials and specifications are subject to change without notice. All dimensions and square footage are approximate. Actual usable floor space may vary from stated floor area. Models may be built as a mirror image. Optional floorplan premiums apply. Renderings are artist concept. E. & O. E.

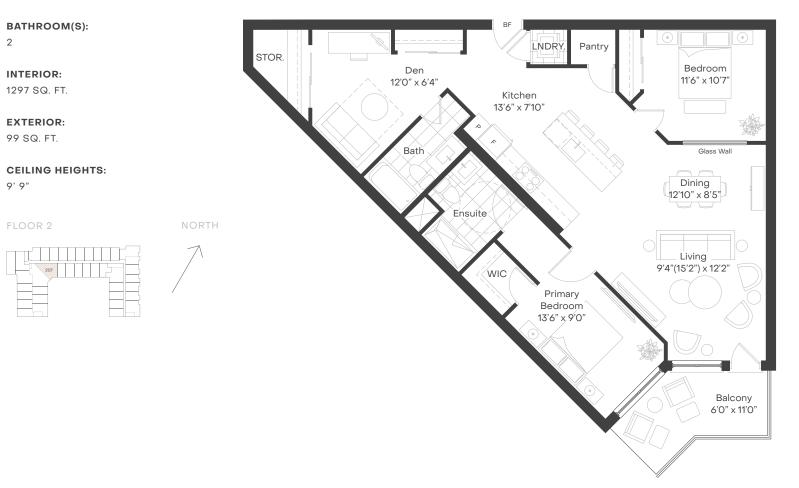




The Rebecca

BEDROOM(S):

2 + DEN





THEDEANE.COM



The Francis

BEDROOM(S): 2 + DEN

BATHROOM(S):

INTERIOR:

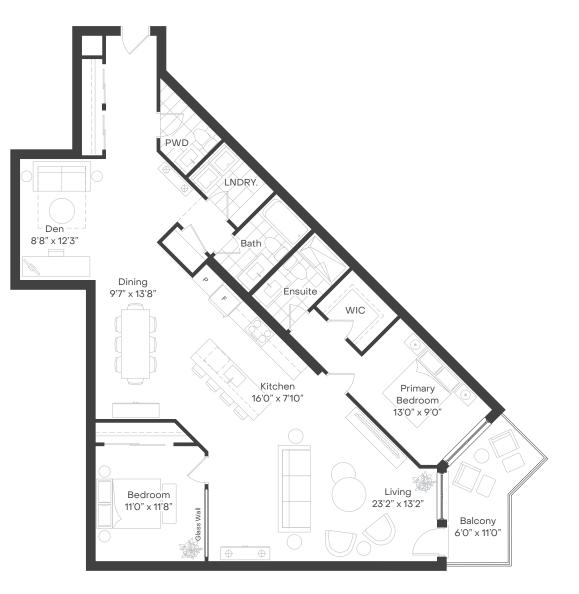
1579 SQ. FT.

EXTERIOR: 99 SQ. FT.

CEILING HEIGHTS:

2.5

THEDEANE.COM



Floor plans, materials and specifications are subject to change without notice. All dimensions and square footage are approximate. Actual usable floor space may vary from stated floor area. Models may be built as a mirror image. Optional floorplan premiums apply. Renderings are artist concept. E. & O. E.

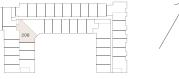


TWO BEDROOM + DEN | THE FRANCIS

9' 9"

FLOOR 2

NORTH





The Robinson

THEDEANE.COM

BEDROOM(S):

2 + DEN

BATHROOM(S): 2.5

INTERIOR: 1324 – 1340 SQ. FT.

1324 - 1340 SQ. FT.

EXTERIOR:

330 - 374 SQ. FT.

CEILING HEIGHTS:

GROUNE







Floor plans, materials and specifications are subject to change without notice. All dimensions and square footage are approximate. Actual usable floor space may vary from stated floor area. Models may be built as a mirror image. Optional floorplan premiums apply. Renderings are artist concept. E. & O. E.





The Wade

THEDEANE.COM

TWO BEDROOM + DEN | THE WADE

BEDROOM(S):

2 + DEN

BATHROOM(S): 2.5

INTERIOR:

1234 SQ. FT.

EXTERIOR:


308 SQ. FT.

CEILING HEIGHTS: 14' 1"

....

GROUNI

NORTH





Floor plans, materials and specifications are subject to change without notice. All dimensions and square footage are approximate. Actual usable floor space may vary from stated floor area. Models may be built as a mirror image. Optional floorplan premiums apply. Renderings are artist concept. E. & O. E.





The Lawson

BEDROOM(S): 2 + DEN

BATHROOM(S): 2.5

INTERIOR:


1138 SQ. FT.

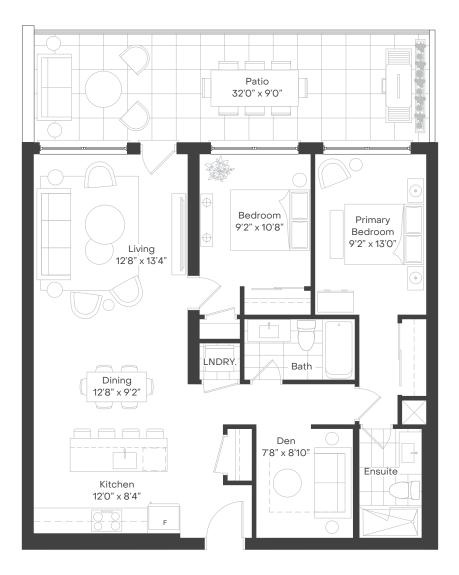
EXTERIOR:

308 SQ. FT.

CEILING HEIGHTS: 14' 1"

NORTH









The Dorval

BEDROOM(S):

2 + DEN

BATHROOM(S):

2

INTERIOR:

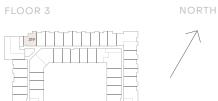
840 SQ. FT.

EXTERIOR:

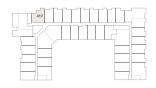
38 SQ. FT.

CEILING HEIGHTS:

9' 9"



FLOOR 4





Floor plans, materials and specifications are subject to change without notice. All dimensions and square footage are approximate. Actual usable floor space may vary from stated floor area. Models may be built as a mirror image. Optional floorplan premiums apply. Renderings are artist concept. E. & O. E.





The Burton

BEDROOM(S):

2 + DEN

BATHROOM(S):

2.5

INTERIOR:

1243 SQ. FT.

EXTERIOR:

67 SQ. FT.

CEILING HEIGHTS:

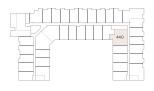
9' 9" (ALL SUITES)



FLOOR 3



FLOOR 4





Floor plans, materials and specifications are subject to change without notice. All dimensions and square footage are approximate. Actual usable floor space may vary from stated floor area. Models may be built as a mirror image. Optional floorplan premiums apply. Renderings are artist concept. E. & O. E.



The Deane

SOUTH OAKVILLE



The Lambert

BEDROOM(S): 2 + DEN

BATHROOM(S):

INTERIOR:

1217 SQ. FT.

EXTERIOR: 72 SQ. FT.

9' 9"

FLOOR 4

CEILING HEIGHTS:

NORTH

2

THEDEANE.COM



Floor plans, materials and specifications are subject to change without notice. All dimensions and square footage are approximate. Actual usable floor space may vary from stated floor area. Models may be built as a mirror image. Optional floorplan premiums apply. Renderings are artist concept. E. & O. E.





The Palmer

THEDEANE.COM

BEDROOM(S):

2 + DEN

BATHROOM(S): 2.5

INTERIOR:

1664 SQ. FT.

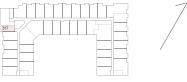
EXTERIOR:

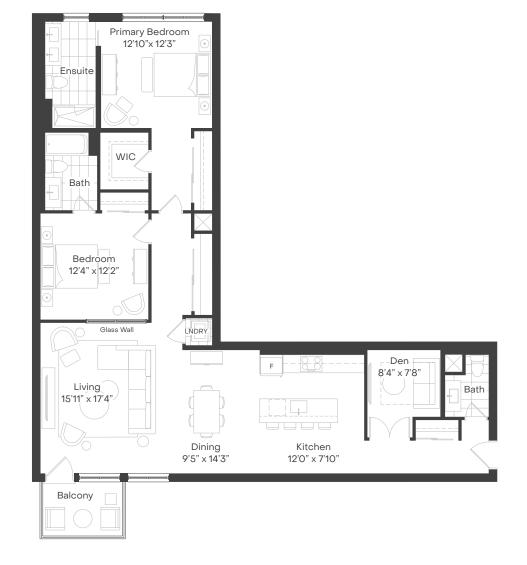
64 SQ. FT.

CEILING HEIGHTS: 9' 9"

FLOOR 3

NORTH









The Howard

THEDEANE.COM

BEDROOM(S):

3

BATHROOM(S): 2.5

INTERIOR:

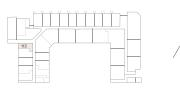
1594 SQ. FT.

EXTERIOR:

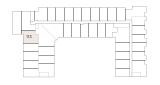
228 SQ. FT.

CEILING HEIGHTS: 11' 10" (ALL FLOORS)

GROUN



FLOOR 2





NORTH



Patio 12'6" x 14'0"



GROUND

FLOOR 2



THREE BEDROOM | THE HOWARD