PINEL

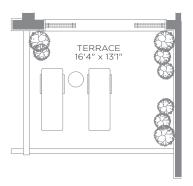
1 BEDROOM

INTERIOR: 570 SQ.FT. EXTERIOR: 100 SQ.FT.

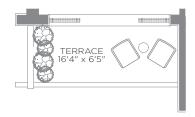
TOTAL: 670 SQ.FT.







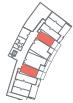
Garden



Standard



KINGFISHER (M1)



TANAGER (M2)



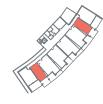
WILLET (M3) FLOORS: 2



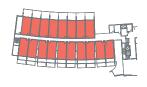
SANDPIPER (M4) FLOORS: 2



OSPREY (M5) FLOORS: 3



VIRIO (M6) FLOORS: 3



MARTIN (M7)





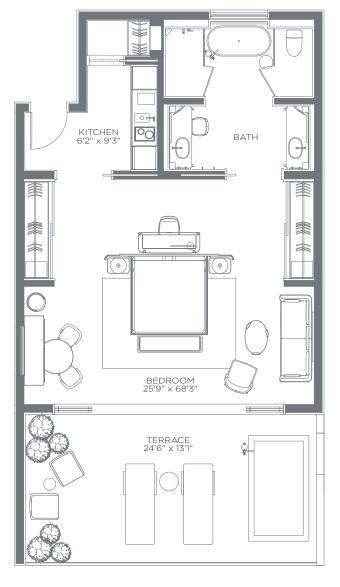


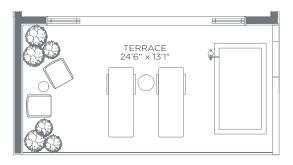
ORIENT

1 BEDROOM

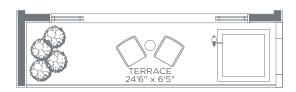
INTERIOR: 839 SQ.FT. EXTERIOR: 200 SQ.FT.

TOTAL: 1,039 SQ.FT.





Garden



Standard

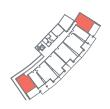
Penthouse



SANDPIPER (M4)



OSPREY (M5) FLOORS: 3



VIRIO (M6) FLOORS: 3

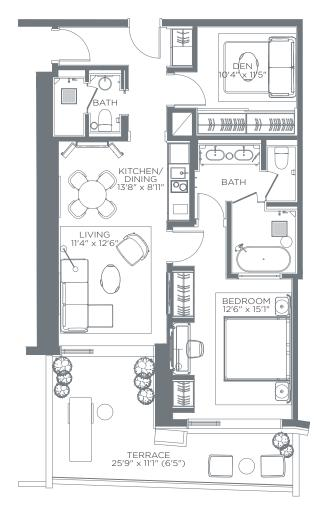


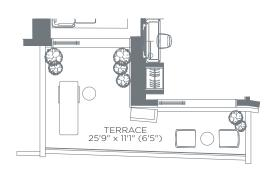




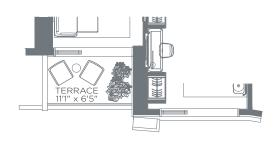
INTERIOR: 1,011 SQ.FT. EXTERIOR: 100 SQ.FT.

TOTAL: 1,111 SQ.FT.



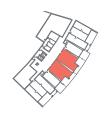


Garden



Standard

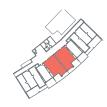




KINGFISHER (M1)



TANAGER (M2)



WILLET (M3) FLOORS: 2



SANDPIPER (M4)



OSPREY (M5) FLOORS: 3



VIRIO (M6) FLOORS: 3





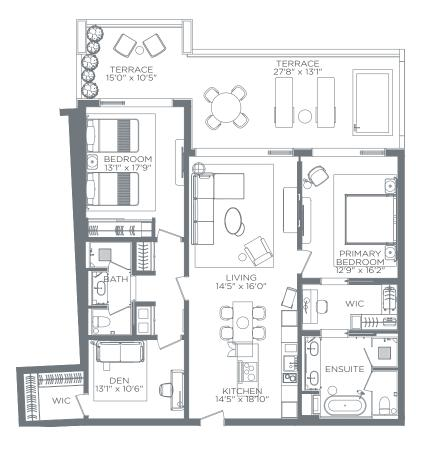


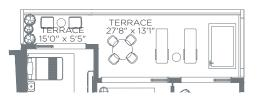
ROUGE

2 BEDROOM + DEN

INTERIOR: 1,722 SQ.FT. EXTERIOR: 200 SQ.FT.

TOTAL: 1,922 SQ.FT.





Garden



Standard





KINGFISHER (M1)



TANAGER (M2



WILLET (M3) FLOORS: 2



